How to use CMT as an author in MIRU2023

To submit a demo paper

Greetings & Contact information

- If you have any questions, please contact us.
- The paper submission system has been changed to CMT from this time.
- There may be some inconveniences. We appreciate your understanding.

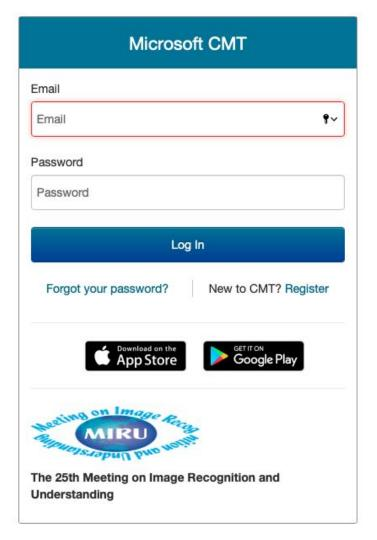
- Contact information
 - Yasushi Makihara: makihara@am.sanken.osaka-u.ac.jp
 - Tomoya Nakamura: nakamura@am.sanken.osaka-u.ac.jp

Log in to CMT

Please log in from the following URL.

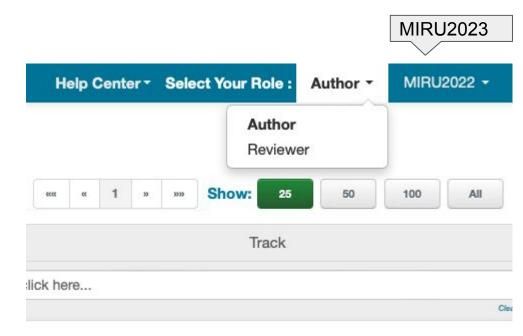
https://cmt3.research.microsoft.com/MIRU2023

If you do not have an account, please create one.



Select role

If your role is not Author, please select Author for MIRU2023.



Submit a new paper

 Please click "Create new submission" in the upper right corner and select "Demo papers"



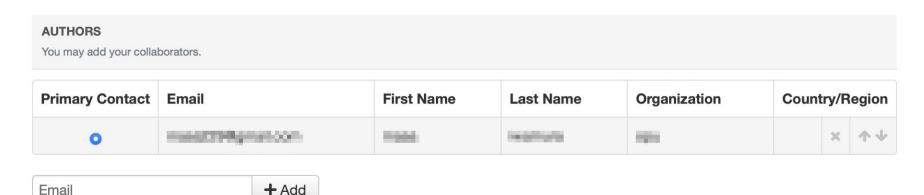
Enter title and summary

- Please enter the title and summary of your paper.
- Please use the same language as your paper (Japanese or English).

TITLE AND ABSTRACT	
* Title	Title
* Abstract	
	2000 characters left

Add authors (1/2)

- In the initial state, only you are registered.
- If there are other authors, please search by email addresses.
- If the new author is registered on CMT, the person will be added immediately.
- After added, click the up and down arrows to determine the order of authors.



Enter email to add new author.

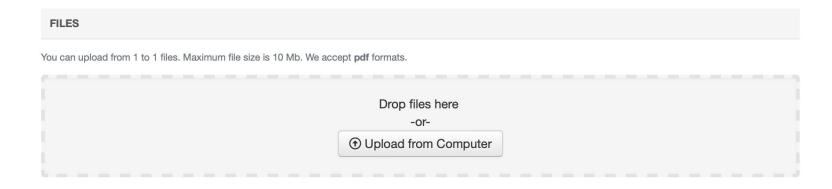
Add authors (2/2)

• If the new author is not registered on CMT, you will need to enter the person's name, affiliation, and country name.



Upload camera-ready manuscript and thumbnail image

- The manuscript is in PDF format, up to 4 pages, and a maximum of 10MB.
- The thumbnail image is in JPG format, width 484 x height 260 pixels, and a maximum of 300KB.
- The submitted manuscript will be released to the participants as a camera-ready manuscript.
- You can register a new paper without uploading the manuscript.
- [Important] If the paper manuscript is not uploaded by the due date, we regard the paper as an incomplete submission and will delete it.



Additional questions

 Please answer additional questions to complete the paper submission (abstract registration).

Complete paper submission (abstract registration)

 Please press the "Submit" button at the bottom of the page to complete the paper submission or abstract registration.



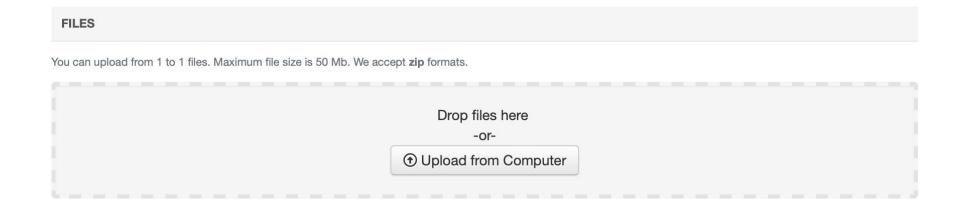
Show the list of submitted papers

- After completing the paper submission (abstract registration), the list of your papers will be displayed.
- [Important] Please note that the paper manuscript has not been uploaded when "Submission File Not Uploaded" is displayed in the Files column.



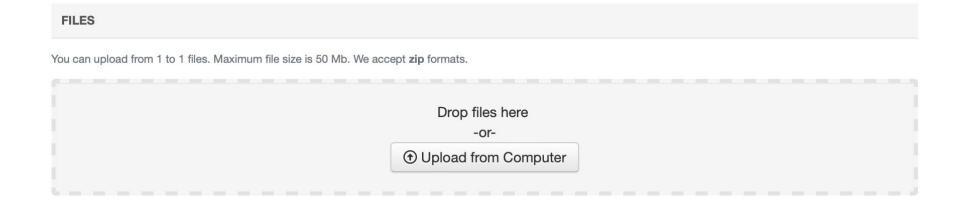
Upload supplementary material (1/2)

- Please click "Upload Supplementary Material" on the paper list page to go to the page for uploading supplementary material.
- Supplementary material is in ZIP format and up to 50MB.



Upload supplementary material (2/2)

- As long as the file size is the designated upper limit (i.e., 50MB), you can submit multiple files in a ZIP archive.
- Conversely, even if the supplementary material is one file, please submit it in a ZIP archive.



Complete uploading supplementary material

 Please press the "Submit" button at the bottom of the page to complete uploading supplementary material.

